# **MASONRY WALL BATTENS**


### For Internal Applications

Rondo Furring Channels and adjustable clips are the ideal combination for battening out irregular walls, ready for the fixing of building boards. Furring Channels with an adjustable clip will correct irregular surfaces of 25mm (*refer Figure 1*).

For surfaces which do not require any alignment but require a cavity for cables or plumbing, Rondo Batten 333 can be used. Clips should be spaced in accordance with Table 1.

Clips may be of the adjustable or acoustic type as shown previously, depending on the application.

Masonry fasteners should be selected in accordance with the manufacturer's recommendations.



MASONRY WALL BATTENS

#### TABLE 1: MAXIMUM ANCHOR SPACING

FURRING CHANNEL	CLIP SPACING (mm)
333	900
308	900
129`	1200

NOTE: The above spacings are the maximum recommended installation requirements. This may not be suitable for high traffic areas or external applications.

## MASONRY WALL INSTALLATION WITH MEMBRANE INSULATION

Direct Fix Furring Channel Clips for Internal Applications

Rondo produces two clips to assist the application of single or double layer reflective membrane insulation on masonry or concrete walls which are to be lined with building board that is fixed to Furring Channel.

### **282 DIRECT FIX CLIP**

This clip suits single membrane applications, which require a 20mm air space between the inside face of the structure and the membrane.

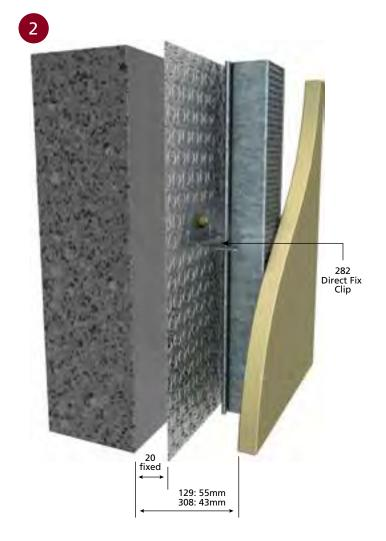


The 129 or 308 Furring Channel is then installed by clipping into the 282 Direct Fix Clip (see Figure2).

This then provides a second air space between the inside of the board and the insulation.

The 282 Direct Fix Clip is non-adjustable and therefore more suited to tilt-up panel construction.

If adjustment is required, the clip must be 'packed out'. An alternative would be to use either Rondo BG01 or BG02 BETAGRIP<sup>®</sup> clips which offer adjustment of the Furring Channel but do not facilitate the air space which would have to be achieved by the use of plastic spacers provided by the insulation manufacturer.



282 DIRECT FIX CLIP IN SITU

#### **BG05 BETAFIL® CLIP**

The introduction of more stringent thermal insulation standards has resulted in the use of double layers of



reflective insulation being specified on some projects.

The Rondo BETAFIL<sup>®</sup> Clip effectively provides the three air spaces; structure to insulation, between insulation layers and then between the outer insulation layer and board (*see Figure3*).

It should be noted that the space between the two layers of insulation is produced by the installer fixing plastic spacer blocks, as illustrated, onto the clip. The spacers are supplied by the insulation manufacturer.

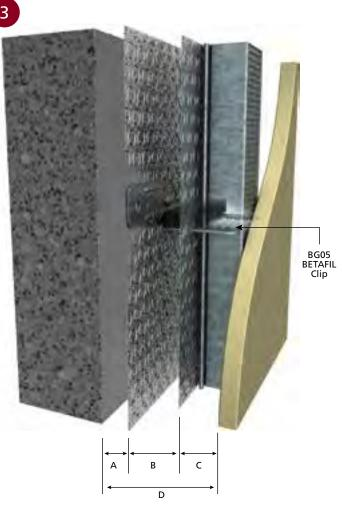
Unlike the 282 clip, Furring Channel can be adjusted so that it is secured plumb by utilising the appropriate fixing teeth on the clip.

#### FIXING

The installer should consult the fixings supplier for the appropriate product to use depending on the structure.

Rondo 282 and BETAFIL<sup>®</sup> clips are designed for internal use only and should be spaced at no more than 1200mm apart using 129 Furring Channel. These centres suit Furring Channel spaced at 600mm centres.

The insulation supplier can provide more information on insulation properties when using these clips.



#### **Nominal Dimensions:**

A = 18mm

- B = 32mm
- C = 28mm 48mm (in 5mm increments) D = 78mm - 98mm

BG05 DIRECT FIX CLIP IN SITU